

BURG

ACHTER

# Short instructions secuENTRY pro 7010 TWIN

#### Dear customer,

Thank you very much for your decision for the ENTRY pro 7010 electronic locking system by BURG-WÄCHTER. This system has been developed and manufactured using the latest technical potential and satisfies high security requirements.

The ENTRY pro 7010 TWIN is a cylinder with free run on both sides for e.g. connecting doors. When operating the authorised

M4x20

opening media, the cylinder can be actuated from both sides. The electronic cylinder can be used easily without any drilling and installation of cables in any door prepared for profile cylinder up to a door leaf thickness of 120 mm (60/60).

The electronic cylinder is perfectly suitable for both new installations and upgrading. The BURG-WÄCHTER ENTRY pro 7010 system offers you the possibility of using different

M4x40

M4x45

identification media, you can find more information about this in the User Manual.

Important: please read the entire User Manual before you start programming.

### Special features

- Selectively, all identification media can be used
- Via the lock system, the cylinder can be adjusted to door thicknesses up to 120 mm (60/60) • Without prior adjustment

BURG-WÄCHTER KG hereby declares that this device complies with Directive 2014/53/EU, (RED) 2014/30/EU, (EMC) and 2011/65/EU (RoHS). The full text of the EU Declaration of Conformity can be found on the following website www.burg.biz

We hope you enjoy your new locking system.

Without mechanical emergency opening function. As a precaution, please make sure that the room has at least one further access.

### Transmission power and frequency range:


Bluetooth Low Energy Maximum Transmit Output Power 7,5dBm Frequency usage range 2,402GHz ... 2,483 GHz

Please be aware that electrical and electronic equipment and batteries shall not he disposed of as household waste, but rather collected separately. Please obtain information on the collecting points for electrical waste from the responsible authority of you municipality.



## en


- Short instructions
- Overview screws
- Guide for use of screws and adapters

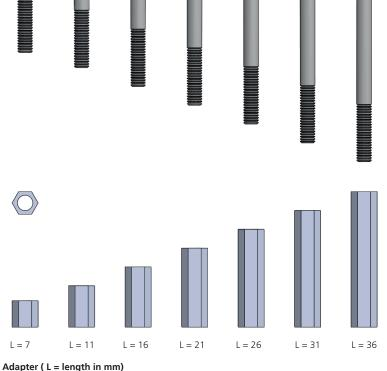


## **BURG-WÄCHTER KG**

Altenhofer Weg 15 58300 Wetter Germany export@burg.biz

QP secuENTRY 7010 TWIN NM/eba 10/2017





# **Overzicht screws and hexagon adapters**

M4x30

M4x35

M4x25

# www.burg.biz

Screw	Length of the adapter in mm	Measure "A"		Screw	Length of the adapter in mm	Measure "A"
M4 x 16	7	< = 32		M4 x 35	26	46,5 - 51,0
M4 x 20	11	32,5 - 36,0		M4 x 40	31	51,5 - 56,0
M4 x 25	16	36,5 - 41,0		M4 x 45	36	56,5 - 61,0
M4 x 30	21	415-460				

Assembly:

